

Grade 1 Longest and Shortest

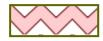
For more such worksheets visit www.edugain.com

Answer the questions

(1) Circle the longest tape.







(2) Circle the shortest ladder.








(3) Circle the shortest tape.



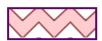




(4) Circle the shortest tape.







(5) Circle the shortest car.







(6) Circle the shortest ladder.







(7) Circle the shortest car.







(8) Circle the longest ladder.







(9) Circle the longest tape.







(10) Circle the shortest tape.







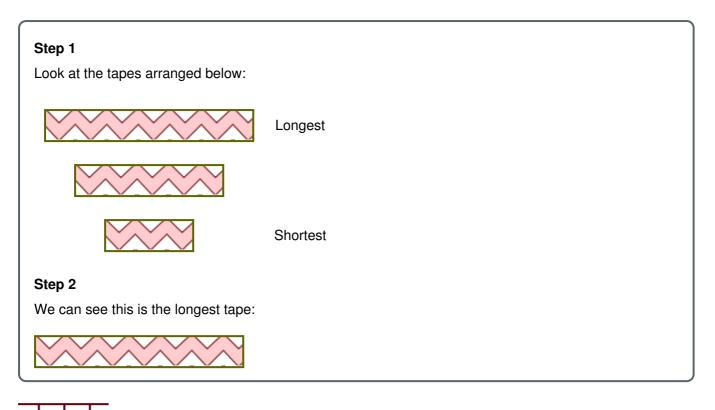


© 2019 Edugain (www.edugain.com). All Rights Reserved

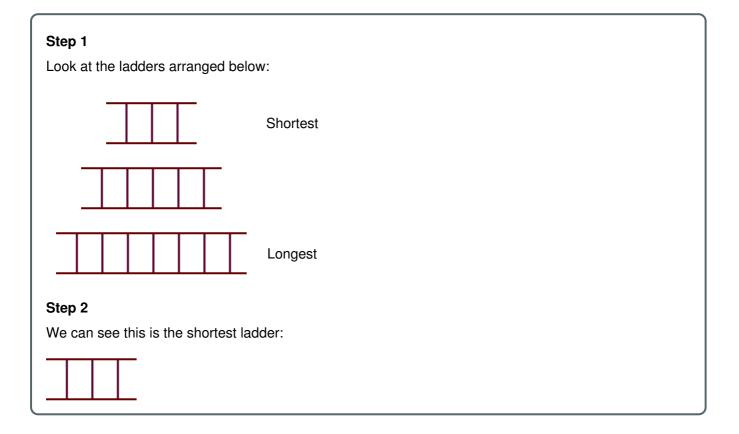
Many more such worksheets can be generated at www.edugain.com

Answers






(2)





Step 1

Look at the tapes arranged below:



Shortest






Longest

Step 2

We can see this is the shortest tape:




(4)



Step 1

Look at the tapes arranged below:



Shortest





Longest

Step 2

We can see this is the shortest tape:



(5)





Look at the cars arranged below:



Shortest





Longest

Step 2

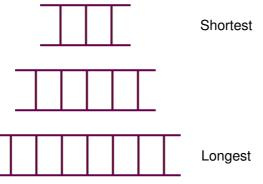
We can see this is the shortest car:



(6)

Step 1

Look at the ladders arranged below:



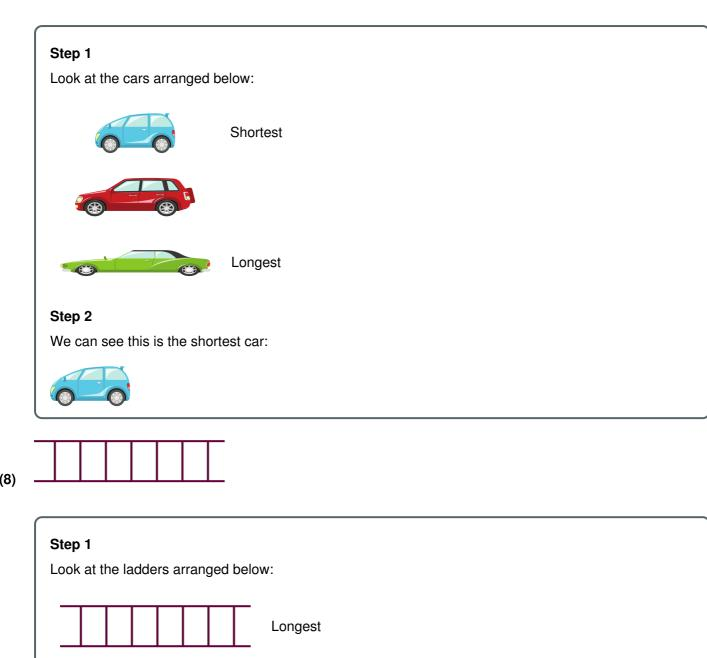
Step 2

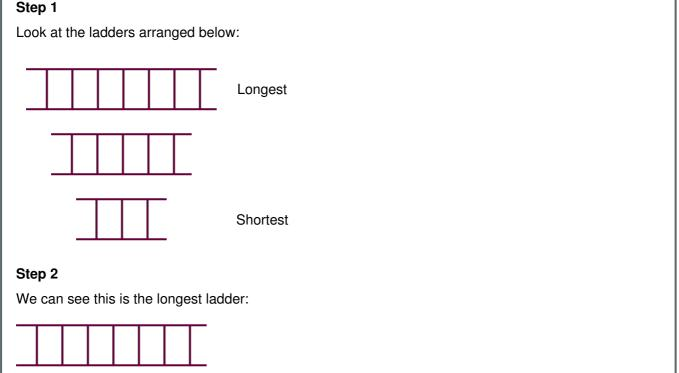
We can see this is the shortest ladder:



(7)









Step 1

Look at the tapes arranged below:



Longest






Shortest

Step 2

We can see this is the longest tape:



(10)



Step 1

Look at the tapes arranged below:



Shortest





Longest

Step 2

We can see this is the shortest tape:

